•

ISAAC SINGLETON ELEM SCH

• 1451 Copperfield Ave Joliet, IL 60432 2029 (815) 723-0228

12.4%

ready for next

level

average class

size

87%

teacher

retention

636

students

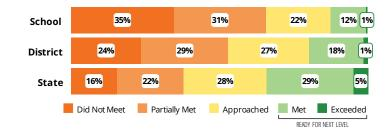
State Avg.

Grades: K-5 District: JOLIET PSD 86 Principal: Tony Villagomez Superintendent: Dr.Theresa Rouse



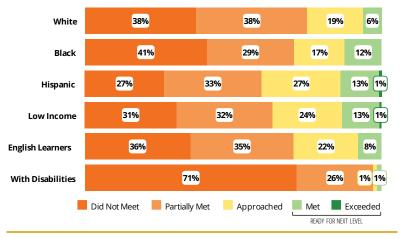
State Avg.

All Illinois students in grades 3-8 take the PARCC assessment each year. High school students take the SAT in Math and English Language Arts.

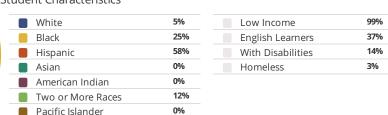




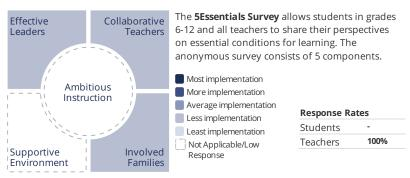
This display shows PARCC performance levels for each student group. No data is shown for groups with fewer than 10 students.



Student Characteristics



School Environment



Less Effective Leaders

Do principals and teachers implement a shared vision for success?

Less Collaborative Teachers

Do teachers collaborate to promote professional growth?

_ Ambitious Instruction

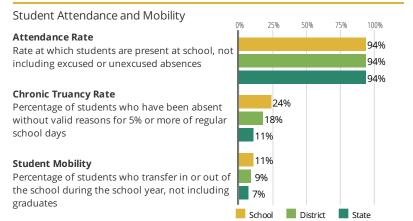
Are the classes challenging and engaging?

Supportive Environment

Is the school safe, demanding, and supportive?

Less Involved Families

Does the entire staff build strong external relationships?



ISAAC SINGLETON ELEM SCH

School Highlights

Academic Courses

Using the Common Core State Standards, we offer the following classes: English/Language Arts Math Social Studies Science We also offer bilingual classes in kindergarten through fifth grades.

We offer a Physical Education program that highlights physical

Physical Education, Heath and Wellness

Other Programs and Activities

fitness, health and wellness and sportsmanship.

Career Development Courses and Programs

Athletics

School Personnel Resources

Bilingual Education Teacher, Paraprofessional, School Nurse, School Psychologist, School Social Worker, Special Education Teacher, Speech Language Pathologist-non teaching

school rei sonner kesource

District Finance

Instructional Spending per Pupil includes only the activities directly dealing with the teaching of students or the interaction between teachers and students.



Operational Spending per Pupil includes all costs for overall operations in this school's district, including Instructional Spending, but excluding summer school, adult education, capital expenditures, and long-term debt payments.



Educator Measures

This school has had **2 principal(s)** over the past 6 years. In the last three years, an average of **87% of teachers** return to this school each year.

School Awards

Facilities

FOR MORE INFORMATION

Visit <u>IllinoisReportCard.com</u> to see additional details about each item of information for this school. There you will find charts spanning multiple years, detailed explanations, resources, more of the school's programs and activities, and powerful tools that let you dig deeper into data.

Most of this data has been collected by ISBE from school districts through data systems. Some information, such as the School Highlights, is entered directly by principals and can be updated throughout the year.