

Carl Sandburg Elementary

State Avg.

♀ 1100 Lilac Ln |oliet, IL 60435 **☎** (815) 725-0281

FAST FACTS

19.8%

ready for next

level

25

average class

size

87%

teacher

retention

393

students

State Avg.

Grades: K - 5 District: Joliet PSD 86

100%

9%


7%

3%

Principal: Saundra Russell-Smith Superintendent: Dr.Theresa Rouse

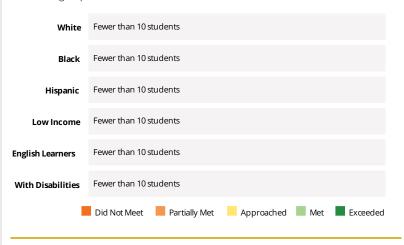
Academic Success

Elementary All Illinois students in grades 3-8 take the PARCC assessment each year. High school students take the SAT in Math and English Language Arts.



Success by Student Group

This display shows PARCC performance levels for each student group. No data is shown for groups with fewer than 10 students.



Student Characteristics

White	11%	Low Income
Black	50%	English Learners
Hispanic	31%	With Disabilities
Asian	2%	Homeless
American Indian	0%	
Two or More Races	6%	
Pacific Islander	0%	

School Environment



Average Effective Leaders

Do principals and teachers implement a shared vision for success?



Do teachers collaborate to promote professional growth?



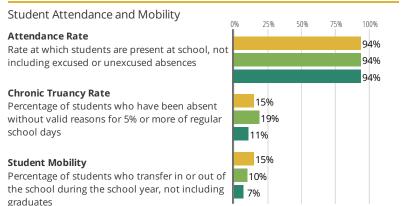
Are the classes challenging and engaging?

Supportive Environment

Is the school safe, demanding, and supportive?

Average Involved Families

Does the entire staff build strong external relationships?



School

District State

Carl Sandburg Elementary

School Highlights

Academic Courses

Band, Orchestra, Bilingual Support, Gifted and Talented Programs, Summer School, Supplemental Educational Services (SES) Tutoring, Title 1 Programs, Reading, Math, Science, Social Studies, Art, PE, Music, Health and Character Education

Career Development Courses and Programs

Career Fair, Career Goal Setting

Physical Education, Heath and Wellness

Nutrition, Healthy Habits, Physical Education

Athletics

Conditioning and Fitness Classes

Other Programs and Activities

After School Care, Art Club, Before School Care, Career Education Events, Cooking Club, Family Nights, Grow Club, Kind Kids Club, Parent Associations, Reading Clubs, Soccer Club, Tutoring Program

School Personnel Resources

Bilingual Education Teacher, English as a Second Language Teacher, General Administrator or General Supervi, Paraprofessional, School Nurse, School Psychologist, School Social Worker, Special Education Teacher, Speech Language Pathologist-non teaching

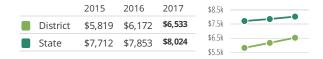
School Awards

Superintendent's Award for Math Scores

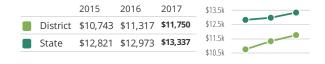
Facilities

District Finance

Instructional Spending per Pupil includes only the activities directly dealing with the teaching of students or the interaction between teachers and students.



Operational Spending per Pupil includes all costs for overall operations in this school's district, including Instructional Spending, but excluding summer school, adult education, capital expenditures, and long-term debt payments.



Educator Measures

This school has had **2 principal(s)** over the past 6 years. In the last three years, an average of **87% of teachers** return to this school each year.

FOR MORE INFORMATION

Visit <u>IllinoisReportCard.com</u> to see additional details about each item of information for this school. There you will find charts spanning multiple years, detailed explanations, resources, more of the school's programs and activities, and powerful tools that let you dig deeper into data.

Most of this data has been collected by ISBE from school districts through data systems. Some information, such as the School Highlights, is entered directly by principals and can be updated throughout the year.