•

M J CUNNINGHAM ELEM SCH

State Avg.

2 500 MORAN ST IOLIFT II 60435 4532 🕿 (815) 723-0169

Grades: K-5 District: JOLIET PSD 86 Principal: Luis Gonzalez Superintendent: Dr.Theresa Rouse



average class

size

85%

teacher

retention

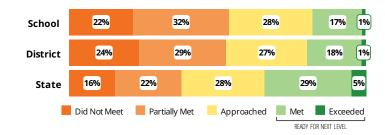
558

students

State Avg.

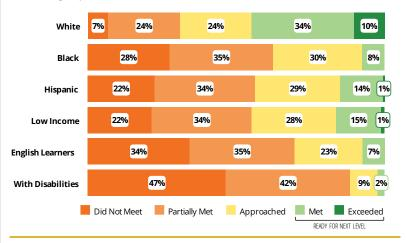


All Illinois students in grades 3-8 take the PARCC assessment each year. High school students take the SAT in Math and English Language Arts.



Success by Student Group

This display shows PARCC performance levels for each student group. No data is shown for groups with fewer than 10 students.



Student Characteristics

White	10%	Low Income	99%
Black	10%	English Learners	38%
Hispanic	68%	With Disabilities	9%
Asian	1%	Homeless	2%
American Indian	0%		
Two or More Races	12%		
Pacific Islander	0%		

School Environment



More Effective Leaders

Do principals and teachers implement a shared vision for success?

More Collaborative Teachers

Do teachers collaborate to promote professional growth?



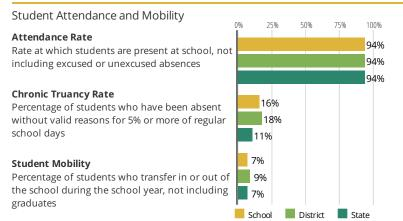
Are the classes challenging and engaging?

_ Supportive Environment

Is the school safe, demanding, and supportive?

Average Involved Families

Does the entire staff build strong external relationships?



M J CUNNINGHAM ELEM SCH

School Highlights

Academic Courses

Physical Education

In addition to our rigorous curriculum program which focuses on preparing students to be college and career ready, Cunningham School offers other programs. At Cunningham, we offer Band/Orchestra, Bilingual Program, Character Counts, after school program for additional academic support, Title 1 Programs and Academic Enrichment.

Career Development Courses and Programs

Athletics

Boy's Basketball, Girl's Competitive Cheerleading

Other Programs and Activities

Physical Education, Heath and Wellness

After School Care, Before School Care, Career Education Events, Conflict Resolution, Family Nights, Parent Associations, Parent University, Provided by the YMCA., PTO, Tutoring Program

School Personnel Resources

Bilingual Education Teacher, Paraprofessional, Special Education Teacher

School Awards

Joliet Area Great Teacher's Award

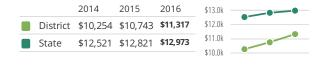
Facilities

District Finance

Instructional Spending per Pupil includes only the activities directly dealing with the teaching of students or the interaction between teachers and students.



Operational Spending per Pupil includes all costs for overall operations in this school's district, including Instructional Spending, but excluding summer school, adult education, capital expenditures, and long-term debt payments.



Educator Measures

This school has had **1 principal(s)** over the past 6 years. In the last three years, an average of **85% of teachers** return to this school each year.

FOR MORE INFORMATION

Visit <u>IllinoisReportCard.com</u> to see additional details about each item of information for this school. There you will find charts spanning multiple years, detailed explanations, resources, more of the school's programs and activities, and powerful tools that let you dig deeper into data.

Most of this data has been collected by ISBE from school districts through data systems. Some information, such as the School Highlights, is entered directly by principals and can be updated throughout the year.